



**CATALOG** 



Reliable products designed to last a long time and protect the environment. As our natural resources are limited, we need to conserve and recycle them for future generations.

Our products are made from 95% recycled plastic waste.

Forerunners in many fields, we are constantly on the lookout for new products and solutions to advance sustainability. products and simplify their use.

Fiberdeck<sup>®</sup>, is a young, dynamic team that shares the same values and favors collaborative work. Respect for everyone involved is our condition for success.





DECKING

EXOTICS BOARDS	_08
VINTAGE BOARDS	10
VINTAGE BOARDS	_12
MANHATTAN BOARDS	_14
BROOKLYN BOARDS	16
COBRA CLIPS & SCREWS	_18







FENCING

PREMIUM COMPOSITE BOARD	22
PREMIUM XL COMPOSITE BOARD	24
MODERN COMPOSITE BOARD	26
MODERN COMPOSITE VERTICAL BOARD	28
OPAL ALUMINUM BOARD	30
OPEN ALUMINUM BOARD	32
RHOMBUS ALUMINUM BOARD	34

HERA DECOR	36
PAXOS & LAMIA DECORS	38
CRIOS & CLARITY DECORS	40
GATES	42
CORNER KIT	44
POSTS	46
ACCESSORIES	48

CLADDING

NEO® ESSENTIAL	50
NEO® 35	52
NEO <sup>®</sup> 60	54
EXTERNAL CORNER TRIMS & CLADDING SCREWS	56
NEO® BRISE-SOLEIL	58
REALISATIONS	60






## a quality recognized

Our range is fully compliant with the European Wood Regulations, EUTR. All our composite wood products are FSC-certified<sup>®</sup>, which you can recognize by the article text and the corresponding logo.





## LONG LIFE SERVICE

A 20-year guarantee on products against fungal and insect attack, and on colorfastness and stain resistance.

Insect attack. Enhanced resistance to stains and fading.

### EASE OF MAINTENANCE

Clean with a broom and detergent-free water. The protective polyethylene coating ensures the preservation of the natural color, look and feel of our products over time.



### BIO-SOURCED PRODUCTS

Our products are made of 95% recycled waste—100% FSC®-certified wood sawdust and used plastics—thus contributing to resource conservation and environmental protection.

## INNOVATIVE TOOLS



### **NEED SAMPLES?**

Unsure about choosing between different colors or models? Order the samples of your choice online, and you'll receive them at your doorstep in less than 48 hours.

store.felixdistribution.com



### **ONLINE CONFIGURATORS**

Discover our two online configurators to easily design your project, estimate its cost, and generate a list of required materials.

User-friendly and efficient, they allow you to draw and visualize your future deck or fence in just a few clicks. Practical tools for a flawless result!

en.mydeckplanner.com en.myfenceplanner.com



# DECKING





Random multi-chromatic pigmentation for perfect wood imitation

Coextruded, UV- resistant, stain- resistant and 100% waterproof protective layer

#### 2 different possible faces, either in color or relief


Grooves on the fields for invisible clip fastening

## TECHNOLOGY IN THE SERVICE OF ELEGANCE

Fiberdeck's know-how is expressed through a range of technologies which, enable us to offer quality products that are unique on the market, both aesthetically pleasing and long-lasting.

Whether you are looking for the modernity of grained wood, the patina of aged wood or the warm nuances of Ipe, Fiberdeck deck boards offer the exceptional performance and durability of co-extruded composite wood.







## EXOTICS

Sublimate your deck with EXOTICS boards and their faithful reproduction of the lpe shades. Its subtle nuances of color are delicately recreated thanks to a unique manufacturing process. The board's fine polychromatic texture perfectly imitates the look of natural wood.

Coextrusion technology protects the board from stains and fading, and offers enhanced UV resistance. Each board is available in 2 faces a total of 3 colors: RED, YELLOW, BROWN. The random mix of these colors, together with the RED on each board, guarantees an effect faithful to IPE.

ATING	5//////////	RED/BROWN RED/YELLOW
PLA	22,5 x 138 x 3900 mm	FD1960
-		RED
5		
FINISH	22,5 x 138 x 3000 mm	FD1832

**BROWN / RED** 

YELLOW / RED
















# HARMONY

HARMONY composite decking boards feature the new Hardcarp coextrusion and protection technology to enhance the protection against impact and staining.

They imitate the texture of exotic woods as closely as possible, with 2 useful faces. One imitates the grain of the wood, the other is smoother like an exotic wood. Furthermore, the textured side scores 12 in the slipperiness test, depending on the defined orientation.

Installation is carried out using Cobra® 8-18 removable clips. Finishes can be with the fascia boards HARMONY.

(7)		OCEAN GREY	INDIAN SUMMER	CEDAR	
PLATING	<u>ک//////</u> 22,5 x 138 x 4000 mm	FD1254	FD1255	FD2042	
INISH	22,5 x 138 x 3000 mm	FD2170	FD2171	FD2172	

INDIAN SUMMER OCEAN GREY

CEDAR









COBRA Clip Cobra® Hybrid 8-18 1 bag for 4,5m2









# VINTAGE

VINTAGE boards brilliantly reproduce the look of boards aged and patinated over time. The raised texture of the wood fibers creates a natural wood feel.

Available in 2 widths and 4 colors: Each board presents 2 different colors: Graphite/Wenge, Lunar Grey/Cedar. Finishing strips are available in each color. The coextrusion coating guarantees colorfastness for 20 years.

		GRAPHITE	/WENGE	LUNAR GRI	EY/CEDAR
PLATING	<u>ک</u> 22,5 x 138 x 4000 mm	FD18	33	FD18	334
PLA	<u>5/////</u> 22,5 x 210 x 4000 mm	FD18	35	FD18	336
Ξ		LUNAR GREY	GRAPHITE	WENGE	CEDAR
FINISH	22,5 x 138 x 3000 mm	FD1132	FD1131	FD1133	FD1890

**GRAPHITE / WENGE** 

LUNAR GREY / CEDAR










Cobra® Start/End FD0336







# MANHATTAN

MANHATTAN boards offer a choice of smooth or grooved faces in 5 multichromatic colors. The colors are guaranteed for 20 years, and the decking requires very little maintenance. The grooves catch the light to give relief to the decking.

The screw-in strips associated with this range can be used to create all types of finishes, such as steps and skirting boards.

		LIGHT GREY	IPE	TEAK	DARK GREY	CEDAR
PLATING	22,5 x 145 x 3600 mm	FD1026	FD1027	FD1028	FD1025	FD1889
FINISH	22,5 x 138 x 3000 mm	FD1247	FD2111	FD1249	FD1246	FD1831
ΕIΓ	10 x 84 x 2400 mm	FD0707	FD0708	FD0895	FD0706	-















# BROOKLYN

BROOKLYN boards offer a choice of smooth or textured wood grain in 5 multi-chromatic colors. The co-extrusion protective layer on both sides guarantees very low expansion and excellent color fastness over time.

The finishing boards associated with this range can be adapted to any configuration. Available in two widths.

		LIGHT GREY	IPE	TEAK	DARK GREY	CEDAR
PLATING	20000005 22,5 x 138 x 4000 mm	FD1239	FD1240	FD1241	FD1238	FD1827
PL	<u>500000000</u> 22,5 x 210 x 4000 mm	FD1243	FD1244	FD1245	FD1242	FD1829
FINISH	22,5 x 138 x 3000 mm	FD1247	FD1248	FD1249	FD1246	FD1831
FIN	10 x 84 x 2400 mm	FD0707	FD0708	FD0895	FD0706	-









COBRA Clip Cobra® Hybrid 8-18 1 bag for 4,5m2 FD0993



## CLIPS & SCREWS **COMPOSITE DECKING**





Fiberdeck

Fiberdeck<sup>®</sup> joins forces with Cobra Fastener<sup>®</sup> to offer reliable, long-lasting fastening solutions that are perfect for everyone range profiles.

### CONCEALED FIXING

Cobra clips fit snugly between each board for secure, discreet fastening. Suitable for wood and aluminum joists.

### LONGER SERVICE LIFE

The Cobra range allows you to use the fastener best suited to the deck board and structure, for better durability over time.

### EASY DISASSEMBLY

With their unique design, Cobra clips allow easy removal of deck boards.








### COBRA

**CLIP HYBRID 8-18** Set of 90 clips with AISI410 self-drilling screws for wood and aluminum. Approx. 4-5 m<sup>2</sup> FD0993







START/END CLIPS AISI304 stainless steel clips (30 pcs). AISI304 stainless steel screws 4.5x25 mm (30 pcs) FD0336



COBRA SCREWS FOR COMPOSITE WOOD DECKING Set of 150 AISI304 stainless steel screws with end cap FD0770 / FD0771





COBRA

AIRSPACER Set of 100 pieces + 4 board spacers 3-4-5-6 mm FD1040

DISCOVER ALL FASTENING AND STRUCTURAL SYSTEMS FOR WOOD & COMPOSITE DECKING AT

WEBSITE www.cobrafastener.en

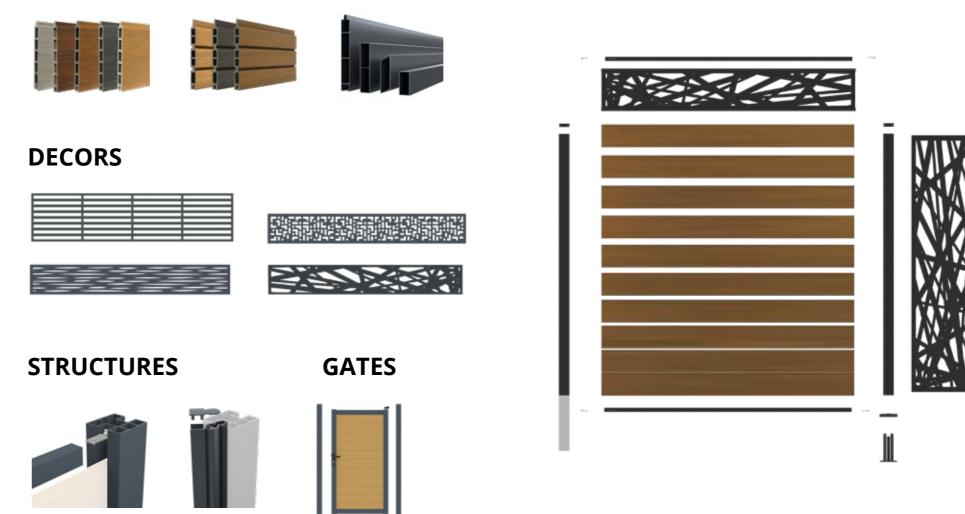



# FENCING





### BOARDS







## PREMIUM

PREMIUM boards are co-extruded. This means that the wood composite board is enveloped with a protective polymer layer that also carries the color in a randomly applied pattern. This layer is brushed for a warm and natural finish.

PREMIUM boards are impervious to insect and termite attack, and are guaranteed for 20 years against fading and staining.

To ensure their rigidity, the boards must be fitted with aluminum reinforcements.



CEDAR FD1826



**IPE** FD1233



DARK GREY FD1232



LIGHT GREY FD1235



**TEAK** FD1234



REINFORCEMENTS FD1388





21 x 150 x 1780 mm







# PREMIUM XL

PREMIUM XL boards have all the technical properties and aesthetic qualities of PREMIUM boards. Than the premium range.

Thanks to a larger surface, the nuanced patterns are strongly expressed themselves for a remarkable effect.

Combined with standard PREMIUM boards, the result is striking and inimitable. To ensure rigidity, the boards must be fitted with aluminum reinforcements.



DARK GREY FD2136

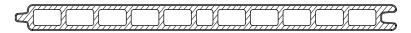


LIGHT GREY FD2137



**TEAK** FD2138






21 x 300 x 1780 mm



REINFORCEMENTS FD1388







# MODERN

MODERN boards offer an elegant imitation of slatted fence effect thanks to a carefully proportioned grooved surface expressed on both sides.

Thanks to co-extrusion, these wood composite boards are guaranteed against fading in the most extreme conditions. Available in three colors, they can be combined with OPALE aluminum boards.

To ensure their rigidity, the boards must be fitted with aluminum reinforcements.





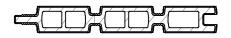


DARK GREY FD1118



**CEDAR** FD1531





21 x 150 x 1780 mm



REINFORCEMENTS FD1388







# MODERN

Specially developed for vertical installation, the reinforced bottom rail guarantees long-lasting strength and stability.

It allows you to create a fence with an unique and timeless look.

In powder-coated aluminum, available in anthracite grey and black, it is finished to the highest standards to achieve the most beautiful effect.





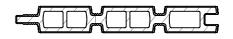


DARK GREY FD1118



**CEDAR** FD1531






21 x 150 x 1780 mm



SMOOTH REINFORCED GREY RAL7016 : FD2141 BLACK RAL9005 : FD2142







## OPALE

OPALE interlocking Aluminum are ideal for a modern and elegant Fence.

They can be combined with wood composite boards to create a warm contrast, or with OPEN boards for an airy effect.

OPALE boards are powder-coated with a textured effect and Qualicoat<sup>®</sup> and Qualimarine<sup>®</sup> certified.

They are available in anthracite grey RAL7016 and black RAL9005.






GREY RAL7016 FD0868



BLACK RAL9005 FD1927



21 x 150 x 1780 mm





## OPEN

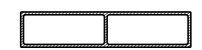
OPEN boards are installed with spacers to create an openwork fence. They are available in two sections: 45mm and 100mm high.

These two heights allow you to choose between an airy or robust effect. The 15mm spacers can be stacked to finely manage the space left between the boards.

OPEN boards are powder-coated with a textured effect. Qualicoat<sup>®</sup> and Qualimarine<sup>®</sup> certified, they are available in anthracite grey RAL7016 and black RAL9005.









21 x 100 x 1780 mm

21 x 45 x 1780 mm


OPEN 45 GREY RAL7016 : FD1198 BLACK RAL9005 : FD1929



OPEN 100 GREY RAL7016 : FD1197 BLACK RAL9005 : FD1928



NYLON SPACERS 15MM GREY RAL7016 : FD1653 BLACK RAL9005 : FD1925





# RHOMBUS

Unique in design, RHOMBUS boards are distinguished by their parallelepiped profile.

They offer a louvered effect, which allows to look out without being seen. They are installed with 15° angled spacers that can be stacked to manage the spacing between boards.

RHOMBUS boards are powder-coated with a textured effect.

Qualicoat<sup>®</sup> and Qualimarine<sup>®</sup> certified, they are available in anthracite grey RAL7016 and black RAL9005.





17016

GREY RAL7016 FD1564




BLACK RAL9005 FD1930



21 x 75 x 1780 mm

NYLON SPACERS 10MM GREY RAL7016 : FD1643 BLACK RAL9005 : FD1924





## HERA

Laser-cut aluminum decors add personality to the fence.

They are supplied with the aluminum profiles that form their frame. The whole assembly fits perfectly into the aluminum or composite boards.

Horizontal decors are positioned at the very top of the panel or between two fence boards. The HERA decor replaces exactly two fence boards.








HERA HORIZONTAL GREY RAL 7016 FD1010



HERA HORIZONTAL BLACK RAL 9005 FD1941



HERA VERTICAL GREY RAL 7016 FD1011

HERA VERTICAL BLACK RAL 9005 FD1942





## PAXOS

With a thickness of 2mm, the decors are delivered with an aluminum frame that fits over the aluminum or composite boards and into the posts.

Laser-cut aluminum decors add personality to the fence.

Horizontal decors are positioned at the very top of the panel or between two fence boards. They replace exactly three fence boards.





PAXOS HORIZONTAL GREY RAL 7016 FD1008

PAXOS VERTICAL GREY RAL 7016 FD1009

LAMIA

The LAMIA sets are designed in the same way as the HERA and PAXOS sets. They replace exactly two fence boards.





LAMIA HORIZONTAL GREY RAL 7016 FD1215

LAMIA VERTICAL GREY RAL 7016 FD1216





## CRIOS

CRIOS is a laser-cut aluminum backdrop with a pattern reminiscent of a giant set of bricks, allowing light and landscape to shine through while providing privacy.

CRIOS decors are designed in the same way as HERA and PAXOS decors. They replace exactly two fence boards.





CRIOS HORIZONTAL GREY RAL 7016 FD1213

CRIOS VERTICAL GREY RAL 7016 FD1214



The CLARITY frosted glass insert is 8mm thick and can be combined with composite or aluminum boards to create modern, and elegant filter panels.

It replaces three fence boards.



INSERT CLARITY FD1219



## GATES

The GATES can be easily matched to the style of your BOSTON fence, thanks to the fill-in-the-blank frames.

Two sizes are available, with maximum widths of 980mm and 1200mm, adjustable as required by cutting the horizontal crosspieces. Universal, these frames are suitable for left or right-hand opening, pull or push.

The lock is directly included in the frame amount on delivery.

For a perfect finish, we recommend an 1830mm battue. Installation can be freestanding within the fence, using 90x90mm posts, or on an existing wall or pillar with hinges.

The hardware includes a stop with adaptable strike, handles, cylinders and sashes.







FRAME 980 X 1830 MM GREY RAL7016 FD1267 BLACK RAL9005 FD1935



HARDWARE GREY RAL7016 FD1268 BLACK RAL9005 FD1962



POST 90 X 90 X 2750 MM GREY RAL7016 FD1266 BLACK RAL9005 FD1945



HINGE FOR GATE GREY RAL7016 FD1339 BLACK RAL9005 FD1963



BATTUE HEIGHT 1830 MM GREY RAL7016 FD1985 BLACK RAL9005 FD1986

FRAME 1200 X 1830 MM GREY RAL7016 FD1430

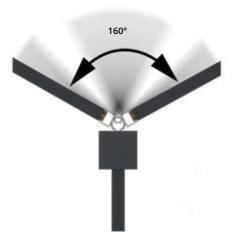


CORNER KIT FOR POST Profiles and related hardware GREY RAL7016 FD1338 BLACK RAL9005 FD1931


# FIDERALE KIT FOR POSTS

The angle kit specially developed for the BOSTON concept allows you to give any angle from 10° to 170° to the design of your fence. It consists of a pivot pin that fits into one of the post's grooves, and a pivot that provides the desired angle.

The pivoting part holds the boards like a conventional post. The BOSTON fence adapts perfectly to any site configuration.







ALU POST 75 X 75 X 1240 MM GREY RAL7016 FD1001 BLACK RAL9005 FD1952

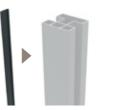
ALU POST 75 X 75 X 1840 MM GREY RAL7016 FD1002 BLACK RAL9005 FD1922

ALU POST 75 X 75 X 2340 MM GREY RAL7016 FD1003 BLACK RAL9005 FD1921

ALU POST 75 X 75 X 3000 MM GREY RAL7016 FD1122 BLACK RAL9005 FD1920

# POSTS

SECTION	75x75mm	
ALUMINUM THICKNESS	1,8 to 2,2mm	
	120 km/h	
WIND RESISTANCE	(fence height 1m80 sealed)	
90° ANGLE MANAGEMENT	Includes	
FINISHING PROFILE	Includes	
	Anthracite GREY RAL7016	
COLORIS	& BLACK RAL9005,	
	Textured powder coating	
HEIGHT	124cm / 184 cm / 234cm / 300cm	



FINISH PROFILE 6 x 24 x 1840 mm GREY RAL7016 FD1715 BLACK RAL9005 FD 1739



POST CAP 75 x 75 mm GREY RAL 7016 FD1943 BLACK RAL 9005 FD1944



CORNER KIT FOR POST Profiles and associated hardware GREY RAL 7016 FD1338 BLACK RAL 9005 FD1931

# ACCESSORIES







**TOP/ BOTTOM PROFILE** 25 x 30 x 1750 mm **GREY RAL 7016** FD1318 **BLACK RAL 9005** FD1937 REINFORCED BOTTOM PROFILE 25 x 35 x 1750 mm GREY RAL 7016 FD2141 BLACK RAL 9005 FD2142



WALL PROFILE 28 x 24 x 1900 mm (2 pcs) + 12 SCREWS 4,8 x 16 mm + PLUGS GREY RAL 7016 FD1278 BLACK RAL 9005 FD1953



**STAINLESS STEEL ANCHOR** 120 x 120 x 200 mm **GREY cover RAL 7016** FD1530 **BLACK cover RAL 9005** FD1934 SET OF 4 CONNECTORS FD1309



**15MM NYLON SPACERS** 66 pieces

GREY RAL 7016 FD1653 BLACK RAL 9005 FD1925



NYLON SPACERS 10MM FOR RHOMBUS 44 pieces GREY RAL 7016 FD1643 BLACK RAL 9005 FD1924




FD1388



WALL ANCHOR SUPPORT FD1340

# CLADDING







# $\bigvee \bigvee \models \bigcirc^{\scriptscriptstyle (B)}$

## Bio-sourced cladding with outstanding performance


WEO<sup>®</sup> cladding boards have been developed using the latest co-extrusion technologies to ensure a product that is both weather-resistant and fade-resistant for 20 years, while utilizing 95% waste materials in its manufacturing. A waterproof polyethylene layer protects the wood from moisture absorption and stabilizes the material. Expansion is also minimized. Maintenance is limited to simple cleaning.





# WEO®ESSENTIAL

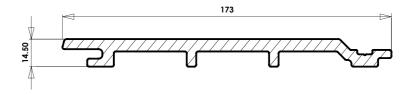
## **COMPOSITE WALL** CLADDING




WEO<sup>®</sup> ESSENTIAL cladding boards are available in 4 multichromatic shades that are resistant to fading and weathering, ensuring exceptional longevity. The brushed, matte surface provides a natural wood-like appearance, giving your façade a unique look.

<b>TEAK</b>	<b>IPE</b>	DARK GREY	LIGHT GREY
FD1995	FD1996	FD1997	FD1998

Coverage per board	0,596 m2
Width	173 mm
Width (when lapped)	153 mm
Length	3900 mm







# $WEO^{\circ}35$

## Fiberdeck **COMPOSITE SLATTED** CLADDING

WEO35 boards feature a profile with a wood slat effect. The pronounced shape of the boards adds rhythm to façades, creating a modern and dynamic look. The matte brushed finish is resistant to fading and aging over time.



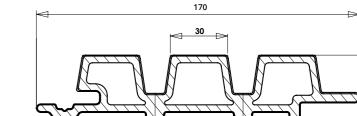
2.9M FD1536 3.9M FD1552

TEAK 2.9M FD1532 3.9M FD1549

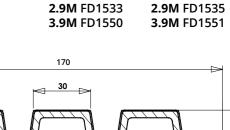


**EBONY BLACK** 2.9M FD2101 3.9M FD2102

Length 2.9M Length 3.9M 0,406 m2 0,546 m2 Coverage per board Weight per sq/m 15 kg/m2 15 kg/m2 Width 170 mm 170 mm 140 mm Width (when lapped) 140 mm













#### Also available in fire class D.



IPE 2.9M FD1533

DARK GREY

LIGHT GREY 2.9M FD1534 **3.9M** FD1954



# $WEO^{\circ}60$

## COMPOSITE SLATTED CLADDING



WEO60 cladding combines character and elegance with its wide wood slat effect. Its remarkable wood-like appearance enhances façades with harmony and style. Available in 4 colors with a matte brushed finish, it is resistant to fading and aging.

Also available in fire class D.



CEDAR 2.9M FD1567 3.9M FD1571

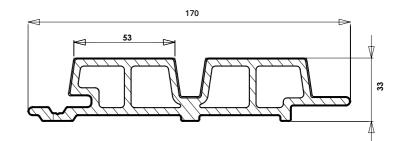
 IPE

 2.9M FD1565
 2.9M FD1566

 3.9M FD1569
 3.9M FD1570

DARK GREY 2.9M FD1568 3.9M FD1572

	Length 2.9M	Length 3.9M
Coverage per board	0,406 m2	0,546 m2
Weight per sq/m	14,5 kg/m2	14,5 kg/m2
Width	170 mm	170 mm
Width (when lapped)	140 mm	140 mm



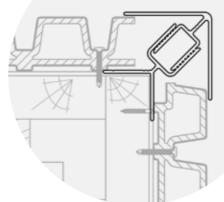






## EXTERNAL CORNER TRIMS





#### SNAP-FIT CORNER

50 x 50 mm x 3 m - WEO<sup>®</sup> 35 / WEO<sup>®</sup> 60

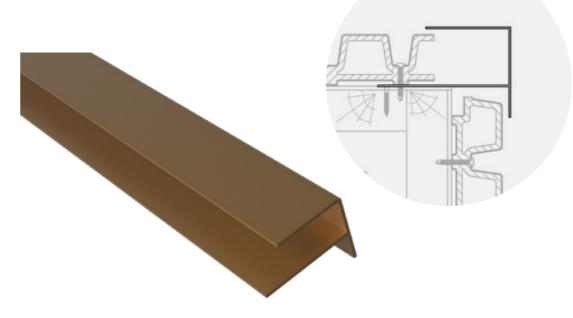
CEDAR | FD2049
 TEAK | FD2047
 IPE | FD2048

DARK GREY | FD2051
 EBONY BLACK | FD2052
 LIGHT GREY | FD2050

#### **SNAP-FIT CORNER** 35 x 41 mm x 3 m - WEO<sup>®</sup> 35 / WEO<sup>®</sup> 60 FD2046







#### ALUMINUM F PROFILE 65 x 80 mm x 3 m - WEO<sup>®</sup> 35 / WEO<sup>®</sup> 60

CEDAR | FD1696
 TEAK | FD1693
 IPE | FD1694

- DARK GREY | FD1695
- EBONY BLACK | FD2105
- LIGHT GREY | FD1946

#### 35 x 45 mm x 3 m - WEO<sup>®</sup> ESSENTIAL

- TEAK | FD1948
   IPE | FD1951
- DARK GREY | FD1949
- LIGHT GREY | FD1950

## CLADDING SCREWS

#### COLOURED STAINLESS STEEL SCREWS A2 TORX 4.2 X 38 MM

100 units per box + bit Visible screwing + Edging

CEDAR | FD1451
 TEAK | FD1447
 IPE | FD1448

DARK GREY | FD1450
 LIGHT GREY | FD1449

EBONY BLACK | FD2103

STAINLESS STEEL SCREWS A2 TORX 4.2X32MM 200 units per box + bit Hidden screwing FD1940



# BRISE-SOLEIL

## Fiberdeck **BRISE-SOLEIL** CLADDING



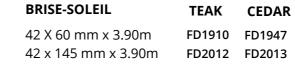
Composite wood sunshades are decorative elements for façades and various outdoor applications. They effectively shield buildings from sunlight, providing comfort for occupants. Their matte brushed finish gives buildings a contemporary look with a beautiful wood finish.



TEAK

CEDAR

1	



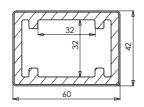


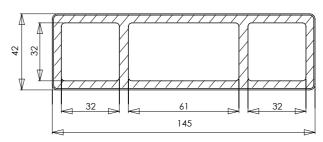
FD1910 FD1947 FD2012 FD2013

TEAK	CEDAR
FD1887	FD1888
FD2014	FD2015



Aluminum Tube 30 x 30 x 2 mm x 3.90 m FD1915





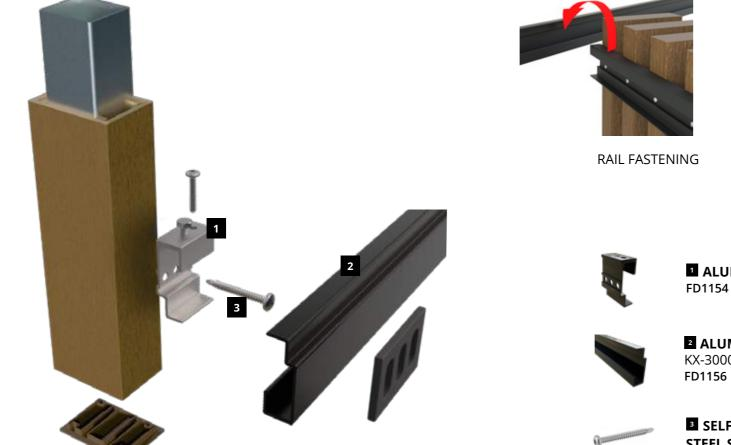
Weight per m	1.25 kg
Width	60 mm
Height	42 mm
Length	3.90 m

Weight per m	2.90 kg
Width	145 mm
Height	42 mm
Length	3.90 m

# INSTALLATION

## **BRISE-SOLEIL**





**1** ALUMINUM CLIP NV3

2 ALUMINUM RAIL KX-3000 RAL9005



**3** SELF DRILLING A2 STAINLESS STEEL SCREWS

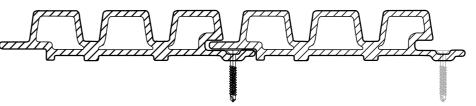
5,5 x 32 mm FD1155 5,5 x 50 mm FD1223

## INSTALLATION

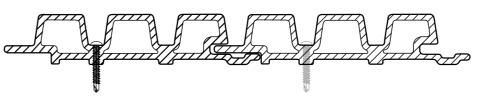


## WEO<sup>®</sup> 35 / WEO<sup>®</sup> 60

#### **INVISIBLE / HIDDEN SCREWING**



VISIBLE SCREWING

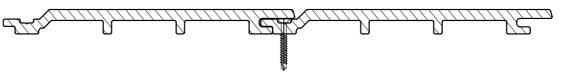


BOARDS	BOARDS ORIENTATION	SCREWING
WEO <sup>®</sup> 35 / WEO <sup>®</sup> 60	VERTICAL	HIDDEN / VISIBLE
WEO <sup>®</sup> 35 / WEO <sup>®</sup> 60	HORIZONTAL	VISIBLE


	2M90	3M90
QTY OF SCREWS PER SQ/M (Span 600 mm)	12	12
QTY OF BOARDS PER SQ/M	2.46	1.83

## WEO<sup>®</sup> ESSENTIAL

**INVISIBLE / HIDDEN SCREWING** 



BOARDS	BOARDS ORIENTATION	SCREWING
WEO <sup>®</sup> ESSENTIAL	VERTICAL & HORIZONTAL	INVISIBLE
	3M90	
QTY OF SCREWS PER SQ/M (span 600 mm)	11	
QTY OF BOARDS PER SQ/M	1.68	













in O P